BOLTED COVER SET 1200 X 1200

Aluminium Access Covers and Frames (Cover Sets) are lightweight, strong and durable. They are compliant with loading and slip resistance standards in Australia and Europe. Get the hole cost advantage.

Dimensions: 1200 X 1200 Standard: AS 3996-2006 Design Load: Class D210kN

Weight: 101kg **Heaviest Part:** 40kg


Security: Bolting, Torque Coupling

Read for Operation

Surface Options: Solid Top Natural, Solid Top

Charcoal

D210-303-1212-ST Product Code:















Visit our website for product details: sikatech.co.nz












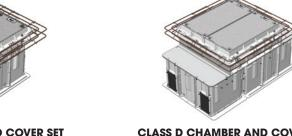
COVER SET



THE HOLE PACKAGE



CLASS D CHAMBER AND COVER SET PACKAGE 1200 X 1200 X 700H



CLASS D CHAMBER AND COVER SET PACKAGE 2100 X 1200 X 700H **PARTIAL ACCESS**



CLASS D CHAMBER AND COVER SET PACKAGE 2600 X 1200 X 700H **PARTIAL ACCESS**



KITSET REINFORCING STEEL (IF REQUIRED)



SECURITY BOLTS FOR BOLTED COVER (BAG OF 4)



TORQUE COUPLING FOR BOLTED COVER